INVISAGRILLE

DESCRIPTION

Sleek and timeless, the Envisivent Removable Air Return Vent creates a modern touch with its fully detachable front, made easy by magnetic technology. This design innovation ensures a seamless appearance, free from the bulk of traditional plastic covers or the distraction of visible

APPLICATION

- Designed to be installed with 1/2" or 5/8" thick drywall.
- Install anywhere on a wall where there are duct openings (if applicable)/or wall cavity both high (towards the ceiling) or low (towards the floor).

FEATURES


- Magnetic Removable Impact Resistant Triple Fibre Reinforced Cement Board Vent Cover
- Primed vent cover ready to accept paint
- 24 gauge galvanized satin coat steel
- · 4 magnetic tabs on Vent Cover for easy
- Made of non-flammable materials
- · Moisture, mold, and water resistant

SPECIFICATIONS

- Removable Flush Mount Air Return Vent Cover for duct opening size 30" x 14" (if applicable)/or wall cavity
- Fits into a drywall opening of 32" x 16"
- Overall Dimensions: 18.375" x 34.375" x
- Vent Cover Dimensions: 15.875" x 31.875"
- Vented Opening Dimensions: 30" x 14"
- Each slot size is 6.406" x 0.32"
- 80 straight horizontal vent slots
- Over 155 square inches (999.99 square cm) of open vent area

For a complete list of options visit www.AccessDoorsAndPanels.com

SKU: IG-MAG-C30X14 FLUSH REMOVABLE **COLD AIR RETURN COVER**



DIMENSIONS AND APPEARANCE

>> CLICK TO VIEW ADDITIONAL DETAILS AND PRICING <<

MATERIAL INFORMATION:

Raw Material: Cement, fibres, quartz sand, nonhazardous fillers

Density: 1.0<D ≤1.2 g/cm3

Asbestos Content: 100% asbestos-free Fire resistance: non-combustible

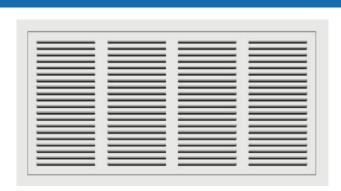
Water Absorption: ≤40%

Resistant Bending Strength: ≤10.5 MPa dry

Moisture Movement: 0.25 %

Freeze Thaw: No distortion after 25 repeated

cycles of freezing and thawing.






SUBMITTAL/TECHNICAL DATA SHEET

PROJECT DATA

Custom Sizes Available - Fast!



To view Pricing and Additional Product Info.



TELEPHONE: 1-888-457-1275 FAX: 1-888-626-2907



PO BOX 66738 #76520, SAINT LOUIS, MO 63166-6738 USA



WFBSITE:

www.AccessDoorsAndPanels.com