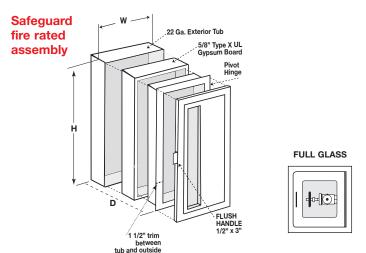
Strike First Corporation of America

SN-SONOMA Series Extinguisher and Valve Cabinets

Detail & Submittal Sheet

SONOMA Series (SN) cabinet fronts are 18 gauge cold rolled steel with 22 gauge cold rolled steel tubs, are fully recessed and have a concealed hinge. The Sonoma's aesthetically clean and trim appearance blends in with any decor. The cabinet design and appearance is superior for use in ultra modern interior designed commercial facilities. All Sonoma cabinets come standard with flush Sonoma handle.

SPECIFICATION PROCESS: Follow the steps below to specify your cabinet. See detail legend on page 3. STEP 1: EXTINGUISHER SIZE: STEP 6: FINISH OPTIONS: 1 - 10 lb. 2 - 20 lb. □ SSF - Stainless Steel Front FSS - Full Stainless Steel STEP 2: CABINET STYLE: ☐ BT - Black Tub 2 - Fully-Recessed (FR) STEP 7: HANDLE OPTIONS: STEP 3: DOOR STYLE: ☐ 013 - Sonoma Stainless Steel Flush 7 - Full Metal (FM) Handle (Standard) 8 - Vertical Duo (VD) STEP 8: GLAZING: STEP 4: SERIES: ☐ G10 - Double Strength Glass☐ G11 - Clear Acrylic (Standard) SN - Sonoma Cabinet VC - Valve Cabinet G12 - Clear Tempered Glass STEP 5: CABINET TYPE: G13 - Single Strength Glass SG - SAFEGUARD - Fire Rated STEP 9: LETTERING: □ 004 - Decal "Fire Ext." Lrg Vert R/B



SAFEGUARD Sonoma Series VC-SN Valve Cabinet Knockout Drilling: No knockouts are provided with Sonoma Safeguard Valve Cabinets. Find the exact location of the pipe(s) which enter the cabinet and mark the cabinet tub appropriately. Both outside and inside tubs and insulation material must be completely open to receive pipe(s).

VALVE CABNET

SIDE VIEW 1/4" Return

Project:

Specification Reference:

Model Number:

Quantity:

Architect:

Contractor:

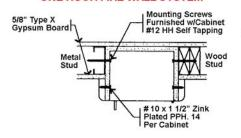
Distributor:

Approved By:

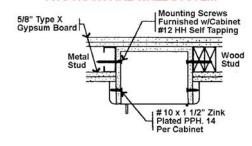
Date:

SAFEGUARD Fire Rated Installation

ONE HOUR FIRE WALL SYSTEM



TWO HOUR FIRE WALL SYSTEM



WARROCK HERSTY UL Classified 5/8" Type X gypsum board inserted in the cavity between the two lay-LISTED ers. Warnock Hersey has approved the Safeguard Cabinets to be mounted in any face of fire rated steel or wood stud for up to 2 hour rated walls without affecting its fire rating. The above meets the requirement test ASTM-E119-98 with test report WHI-495-1534. MOUNTING INSTRUCTIONS are supplied with each safeguard cabinet.

~	Mod. #	Trim Style	Interior Tub Size			Overall Outside Trim		Rough Opening			SAFEGUARD Rough Opening			Knockout Location	Accom. Ext Size	
			W	Н	D	W	Н	W	Н	D	W	Н	D	А В	Lbs.	
	Fully-Reces	rully-Recessed														
	127-SN	trimless	9 1/2"	24"	6"	13 1/4"	27 3/4"	9 3/4"	24 1/4"	5 3/4"	11 1/2"	26"	6 3/4"	-	10	
	128-SN	trimless	9 1/2"	24"	6"	13 1/4"	27 3/4"	9 3/4"	24 1/4"	5 3/4"	11 1/2"	26"	6 3/4"	-	10	
	227-SN	trimless	12"	27"	8"	15 3/4"	30 3/4"	12 1/4"	27 1/4"	7 3/4"	13 1/2"	28 3/4"	8 3/4"	-	20	
	228-SN	trimless	12"	27"	8"	15 3/4"	30 3/4"	12 1/4"	27 1/4"	7 3/4"	13 1/2"	28 3/4"	8 3/4"	-	20	
	Valve Cabinet														Angle Valve	
_	VC-SN	trimless	18"	18"	8"	20 3/4"	20 3/4"	19 1/4"	18 1/4"	8"	20"	20"	9"	9" 4"	2 1/2"	

Phone: 1-800-609-2917 Fax: 1-888-828-6021